

Rain Bird Golf Rotors Troubleshooting Guide



Install Confidence: Install Rain Bird® Golf Irrigation Products.

Golf Irrigation Products



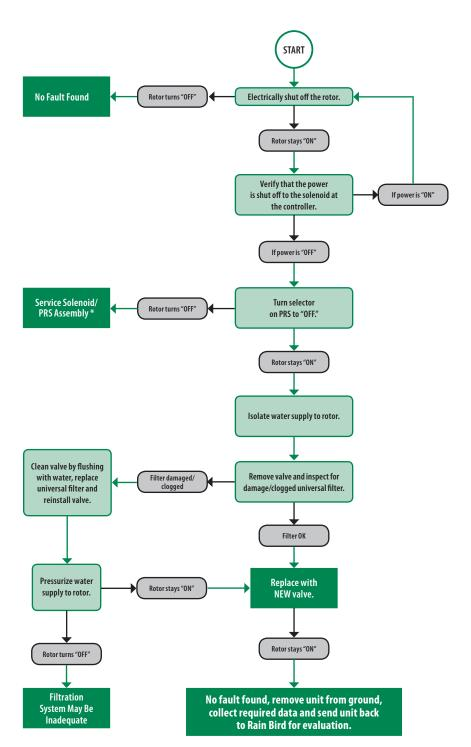
Golf course irrigation systems operate in a dynamic and challenging environment. There are many things that can affect the performance of the system. This Troubleshooting Guide is designed to assist you in finding solutions for performance challenges that may randomly affect Rain Bird* golf rotors.

For additional information about the troubleshooting procedures included in this guide — or for answers to any of your questions at any time — contact your local Rain Bird Golf Distributor.





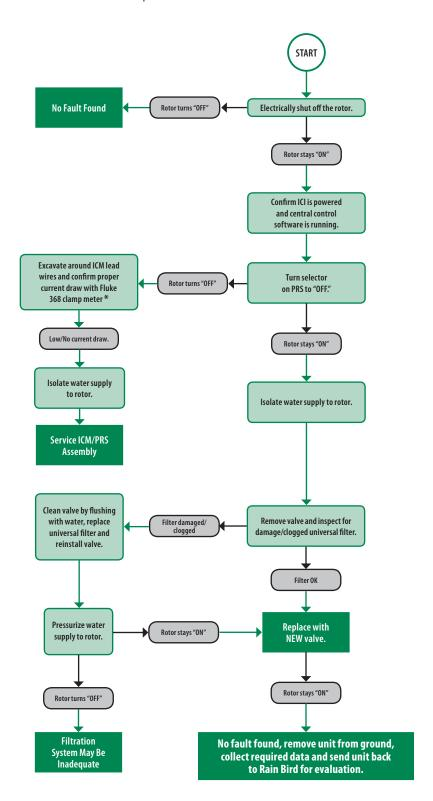
"Stuck ON" Electric Rotor



^{*} May require you to dig out the case assembly. Proceed with care.

"Stuck ON" IC Rotor

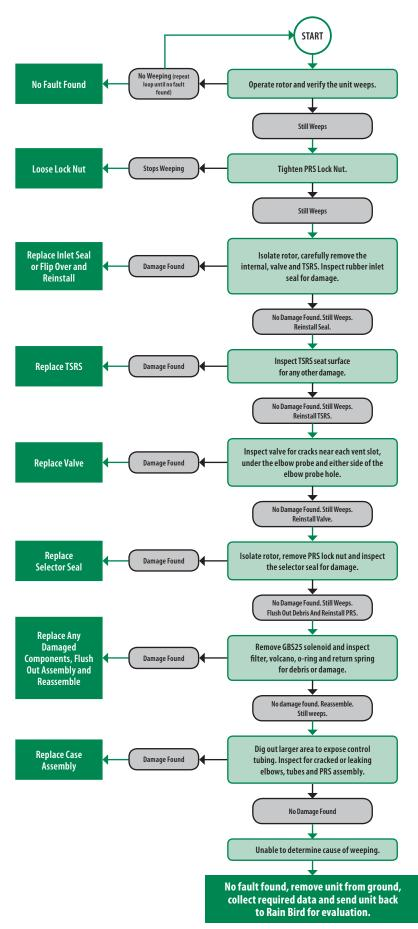




 $[\]label{eq:may-require} \textbf{**May require you to dig out the case assembly. Proceed with care.}$

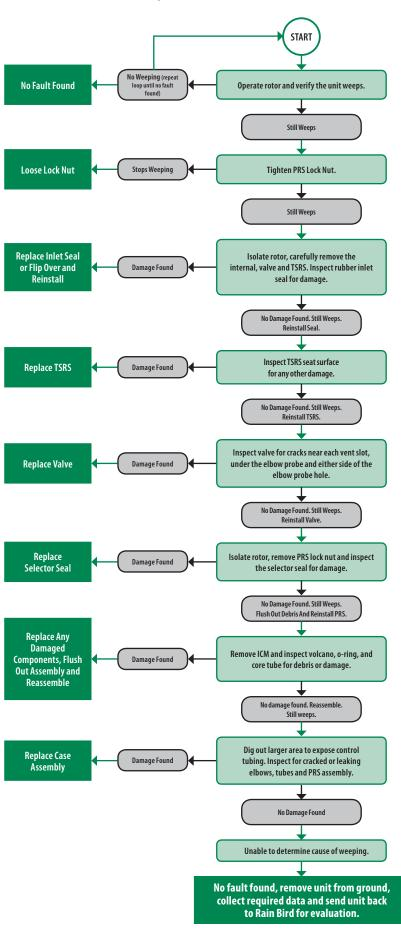


"Weeps When OFF" Electric Rotor



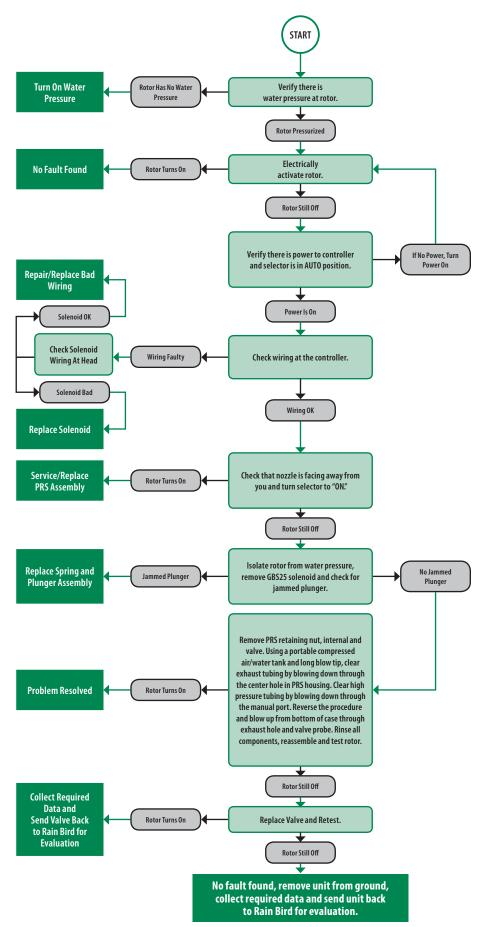
"Weeps When OFF" IC Rotor





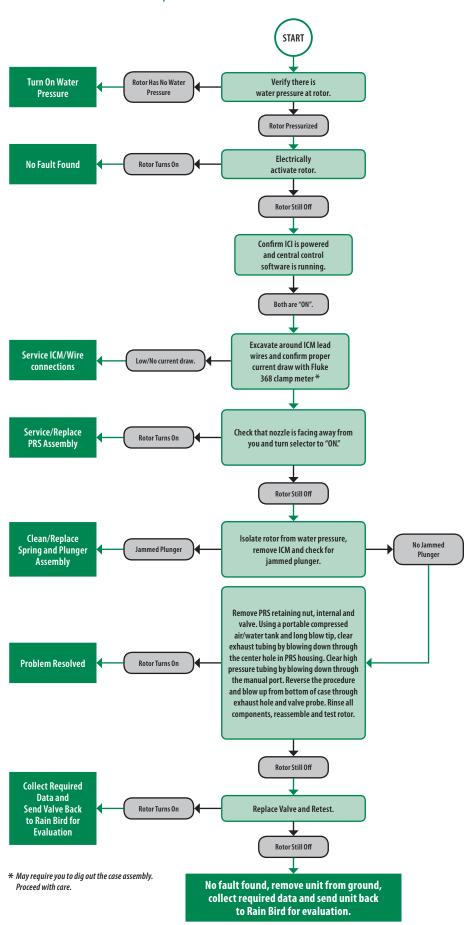


"Won't Turn ON" Electric Rotor



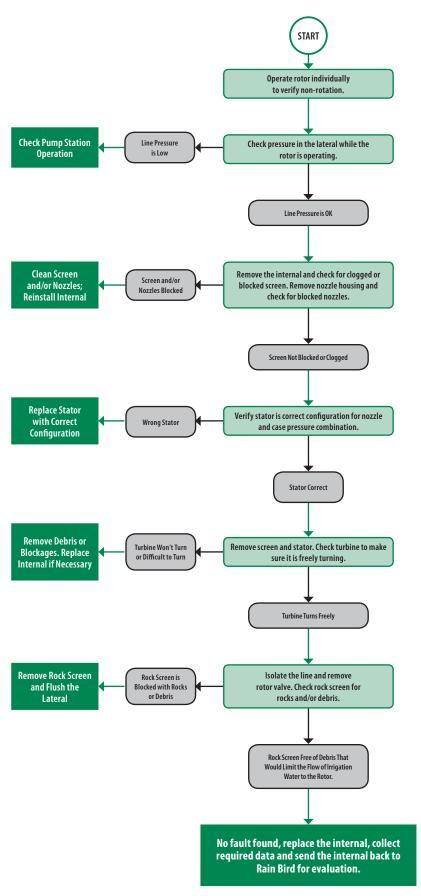
"Won't Turn ON" IC Rotor







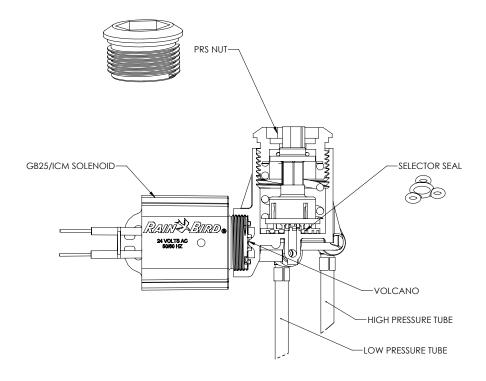
"Head Won't Rotate" Electric or IC Rotor

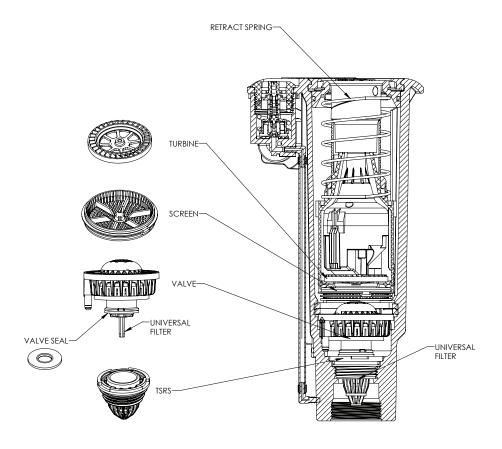


Electric or IC Rotor



Rotor Components







Rain Bird

Suggested Tool List

Before initiating the troubleshooting process, it is suggested that you have the following tools with you:



D02221 - 18" Selector Valve Key

- Philips Screwdriver
- Pressurized Air or Water Tank
- Shovel
- Clamp Meter (Fluke 368)
- Multimeter
- 3/4" Drive, 16" long socket extension
- ¾" Ratchet

Discover the TRUE Benefits™ of a Rain Bird System



Timeless Compatibility

Rain Bird golf irrigation products make it easy and affordable to maintain a state-of-the-art irrigation system that updates as your course does.



Real-Time Response

Get automatic optimization between your Central Control and the field with continuous two-way communication.



Unmatched Quality

In engineering, design and testing, Rain Bird rigorously tests every product to stand up to the world's harshest conditions.



Easy To Use

From software interfaces to rotor designs, Rain Bird products help you and your crew find a quicker, hasslefree path to top playability.



Rain Bird Corporation

970 W. Sierra Madre Azusa, CA 91702 Phone: (626) 812-3400 Fax: (626) 812-3411

rainbird.com/golf

Follow us @RainBirdGolf >

Rain Bird Corporation

6991 E. Southpoint Road Tucson, AZ 85756 Phone: (520) 741-6100 Fax: (520) 741-6117

Rain Bird International, Inc.

1000 West Sierra Madre Azusa, CA 91702 Phone: (626) 963-9311 Fax: (626) 852-7343